
SERVOSTAR[™] CD SERIES 5

www.DanaherMotion.com



High Performance Servo Drive

The SERVOSTAR[™] CD is a high-performance digital servo drive, supporting Current, Velocity or Position Control mode. Numerous Control options are offered, ranging from the classical ±10 VDC command, through encoder following and pulse-and-direction, all the way to SERCOS control. Choose from four velocity control algorithms to optimize performance on your system, and use the Auto-tune function to quickly and easily achieve high performance operation. The SERVOSTAR[™] has been designed to be a multi-purpose servo drive, capable of driving a vast product basket of motors and their assorted feedback devices. The drives come in standard packages of 3, 6, and 10 amp sizes. All are packaged in a small frame size for minimizing cabinet space. The servo drives are connected directly to the line for power. The SERVOSTAR[™] CD has a very intuitive setup process which makes the servo drive easy to use while providing leading edge performance.

KOLLMORGEN

SERVOSTAR CD Series 5 and AKM Series Motors High Performance Servo Drives and Motors

SERVO**STAR**™

High Performance Servo Drive

- Fully digital current, velocity and position servo loops
- Sinusodial Commutation, providing high resolution with low distortion
- Choice of incremental encoder, resolver, or sine encoder feedback
- SERCOS, Serial or ± 10 VDC Analog command
- 3 amps to 10 amps continuous current
- Single- and three-phase power
- Self protecting power stage
- PWM switching frequency up to 16kHz with 2x current ripple
- Optional 24 VDC logic input supply, to separate from mains supply
- Easy tuning and setup using MOTIONLINK[®] for Windows[™]
- Optional DeviceNet Position Controller interface
- Six digital inputs, one digital output, one analog input, one analog output
- Up to 16 step motion buffer for indexing or positioning applications

Features

Feedback

- Resolver, Incremental encoder, Sine encoder or Halls-only operation
- Auxiliary encoder feedback, used for Dual loop or Master/Slave operation
- Commutation initialization without motion

Servo Control

- Fully digital current, velocity and position loops
- Advanced patented sinewave commutation technology provides smooth, precise low-speed control as well as high-speed performance
- · Accurate torque control due to precision balanced current loops with closed loop sensors
- Patented torque angle control enhances motor performance
- Velocity loop bandwidths up to 400Hz
- Self-tuning velocity loop algorithm

Reference Command

- 14-bit Analog-to-Digital conversion for ± 10 VDC operation
- SERCOS operation, designed for use with Kollmorgen's SERVOSTAR[™] MC multi-axis motion controller
- · Pulse-following control, configured as an encoder follower, up/down counter, or pulse/direction counter
- Serial command using RS232 or RS485
- DeviceNet position controller option

Motion Options

- · Point-to-point, incremental or absolute indexing or positioning
- Stores up to 16 motion indexing profiles in memory
- Homing functions
- Electronic gearing

Configurable I/O

6 digital inputs and 1 digital output, configurable to a variety of functions

633 • 3400

Analog output for monitoring various parameters

Robust Design

- Self-protecting power modules
- Full protection against short circuit, over-voltage, under-voltage, motor and drive over-temperature, over-current and feedback loss
- Flexible current foldback protection

Tel

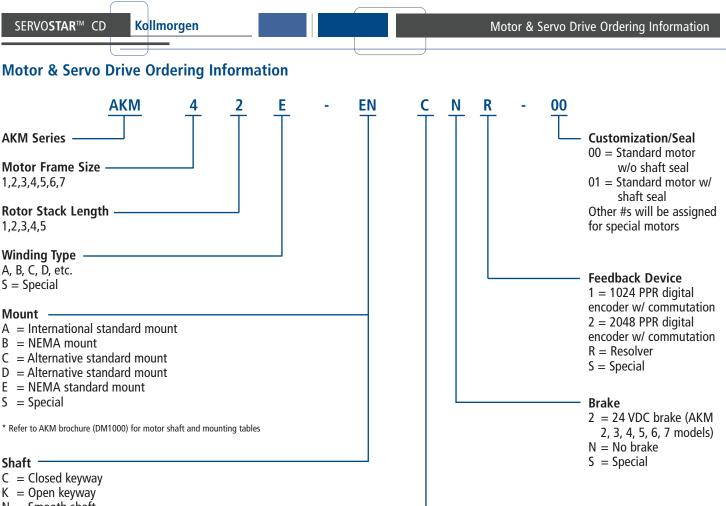
: 540

Proven reliability

- Agency Compliant
- UL508C registered
- CE mark

DANAHER MOTION is a registered trademark of Danaher Corporation. Danaher Motion makes every attempt to ensure accuracy and reliability of the specifications in this publication. Specifications are subject to change without notice. Danaher Motion provides this information "AS IS" and disclaims all warranties, express or implied, including, but not limited to, implied warranties of merchantability and fitness for a particular purpose. It is the responsibility of the product user to determine the suitability of this product for a specific application. [©]2004 Danaher Motion.



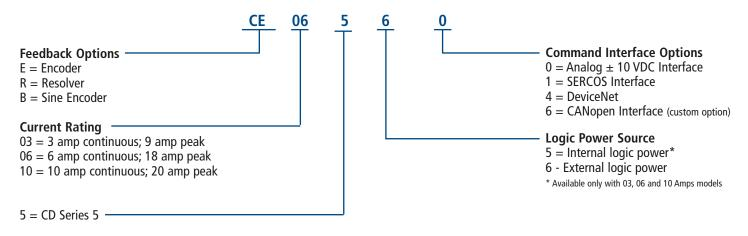


- N =Smooth shaft
- S = Special

Connectors

- C = 0.5 meter shielded cables with IP65 connectors (AKM 1,2)
- C = Motor-mounted rotatable IP65 connectors (AKM 3, 4, 5, 6, 7)

Servo Drive Ordering Information



DANAHER MOTION is a registered trademark of Danaher Corporation. Danaher Motion makes every attempt to ensure accuracy and reliability of the specifications in this publication. Specifications are subject to change without notice. Danaher Motion provides this information "AS IS" and disclaims all warranties, express or implied, including, but not limited to, implied warranties of merchantability and fitness for a particular purpose. It is the responsibility of the product user to determine the suitability of this product for a specific application. [©]2004 Danaher Motion.

Tel

3

| Specifications and Options | | Kollmorg | en | SERVO STAR ™ CD |
|----------------------------|--|----------|----|------------------------|
| | | | | |
| | | | | |

Specifications

| Servo Drive | | Cx03 | Cx06 | Cx10 |
|-------------------|--------------------------------|--------------------------------|-----------------------|--------------|
| Input Voltage | Control logic | 24 VDC (external logic option) | | |
| | AC Line Voltage | 115/230, 1 or 3 Phase | 115/230, 1 or 3 Phase | 230, 3 Phase |
| Output Current | Continuous (A rms / per phase) | 3 | 6 | 10 |
| | Peak time (sec) | .5 | .5 | 2 |
| | Peak (A rms) | 9 | 18 | 20 |
| Performance | Current loop BW (max KHz) | 2.5 | | |
| | Current loop update rate KHz) | 16 | | |
| | Velocity loop BW (max Hz) | | 400 | |
| | Velocity update rate (Hz) | 4000 | | |
| | Position Loop Update rate (Hz) | 2000 | | |
| Analog Resolution | Bits | 14 | | |

Options

| Cable Sets | |
|------------------|---|
| CS-SS-RHA1HE-xx | Power and feedback cables for resolver based systems. IP65 connector at motor end and D-Sub connector at drive end for feedback. |
| CS-SS-RHAAHBE-xx | Power and feedback cables for resolver based systems with a brake. IP65 connector at motor end and D-Sub connector at drive end for feedback. |
| CS-SS-CHA1HE-xx | Power and feedback cables for encoder based systems. IP65 connector at motor end and D-Sub connector at drive end for feedback. |
| CS-SS-CHAAHBE-xx | Power and feedback cables for encoder based systems with a brake. IP65 connector at motor end and D-Sub connector at drive end for feedback. |

* xx requires a length in meters with options from 01, 03, 06 up to 75 meters in 3 meter increments.

| Connector Kit | |
|---------------|---|
| СК 100 | Mating plugs for C1, C2, C4, C7 and C8 Connectors |

| Regenerative Resis | tor Kit |
|--------------------|--|
| ERH-26 | 200 watts of shunt regulation for rapidly decelerating loads |

| Serial Cable | |
|--------------|--|
| A-97251-004 | RS232 Serial Communications Cable, 2 meters long |

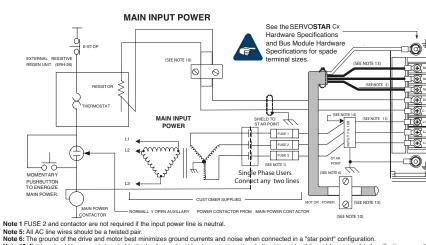
DANAHER MOTION is a registered trademark of Danaher Corporation. Danaher Motion makes every attempt to ensure accuracy and reliability of the specifications in this publication. Specifications are subject to change without notice. Danaher Motion provides this information "AS IS" and disclaims all warranties, express or implied, including, but not limited to, implied warranties of merchantability and fitness for a particular purpose. It is the responsibility of the product user to determine the suitability of this product for a specific application. [©]2004 Danaher Motion.

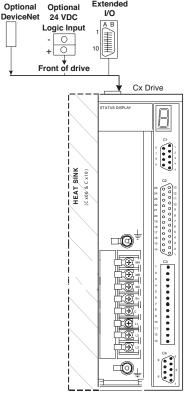


Tel : 540



Specifications

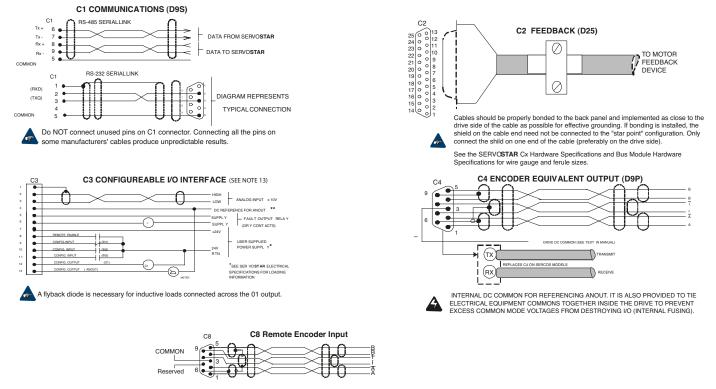




Extended

Note 10: Cables should be properly bonded to the back panel and implemented as close to the drive side of the cable as possible for effective grounding. If bonding is installed, the shield on the cable end need not be connected to the "star point" configuration. Only connect the shild on one end of the cable (preferably on the drive side). Note 13: See the SERVCSTAR CX Hardware Specifications and Bus Module Hardware Specifications for wire gauge and ferule sizes.

Note 14: See CE Filtering Techniques for further information



DANAHER MOTION is a registered trademark of Danaher Corporation. Danaher Motion makes every attempt to ensure accuracy and reliability of the specifications in this publication. Specifications are subject to change without notice. Danaher Motion provides this information "AS IS" and disclaims all warranties, express or implied, including, but not limited to, implied warranties of merchantability and fliness for a particular purpose. It is the responsibility of the product user to determine the suitability of this product for a specific application. [®]2004 Danaher Motion.



The advanced Kollmorgen AKM high performance motor series offers a wide range of mounting, connectivity, feedback and other options. These motors offer superb flexibility to meet application needs with:

- 7 frame sizes
- 25 frame/stack combinations
- 77 'standard' windings
- Fail-safe brakes
- Shaft seals
- Shaft and mounting variations
- Custom windings
- Connectivity

AKM motors offer extremely high torque, density and acceleration

Torque

0.16 to 53 N-m continuous stall torque (1.4 to 470 lb-in) in 25 frame/stack combinations. Specific torques are often available from multiple frame sizes to optimize mounting and inertia matching capabilities.

Speed

Speeds to 8000 rpm meet high speed application requirements. Windings specifically tailored to lower speeds are also available.

Voltage

AKM motors can be applied to all standard global voltages. Windings are specifically tailored to 75 VDC, 120 and 240 VAC.

Mounting

Multiple mounting standards are available to meet common European, North American, and Japanese standards.

Feedback

AKM motors include resolver or encoder (commutating) options to meet specific requirements.

Smoothness

Smooth performance results from low-cog, low-harmonic distortion magnetic designs.

Connectivity

Rugged, rotatable IP65 connectors and low cost Molex plugs are both available to provide flexibility.

Thermal

Windings are rated conservatively at 100°C rise over a 40°C ambient while using 155°C (class F) insulation materials. Motors meet all UR, cUR and CE requirements and include thermistors. Thermal ratings at 60°C rise are also provided to meet the needs of specific applications.

Danaher Motion Cables offer the Complete Solution

Factory cables are provided for your convenience and offer high reliability to keep your application running day and night. The new "Value" line provides a cost saving option for applications that don't require long distances or encounter extreme environmental conditions. Please consult your local salesperson or contact the Danaher Motion Customer Support Center to decide which cable option is best suited for your application.

How To Build a Servo Drive & Motor System

Definitions:

- T_{ps} Peak stall torque for system
- Tms Peak torque at maximum speed
- Tcs Continuous torque at stall
- T_{cr} Continuous rated torque (torque at rated power)
- ω_{max} Maximum speed
- ^ωr Rated speed (speed at rated power)

Tel

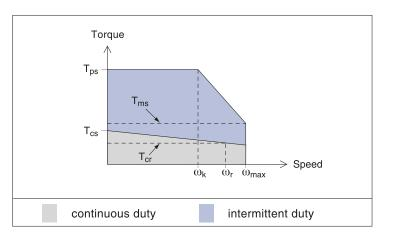
 ω_k Speed at knee in peak envelope (intersection of system peak torque with voltage limit line)

System torque/speed information on the following pages is designed to help you select the optimum brushless servo motor/controller combination. The nominal values in this data illustrate performance for recommended motor/controller systems.

540

633 • 3400

Web site



DANAHER MOTION is a registered trademark of Danaher Corporation. Danaher Motion makes every attempt to ensure accuracy and reliability of the specifications in this publication. Specifications are subject to change without notice. Danaher Motion provides this information "AS IS" and disclaims all warranties, express or implied, including, but not limited to, implied warranties of merchantability and fitness for a particular purpose. It is the responsibility of the product user to determine the suitability of this product for a specific application. [©]2004 Danaher Motion.

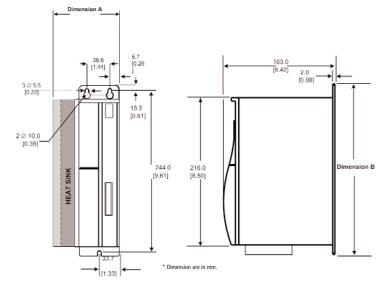
6

Recommended Motor/Servo Drive Systems, 240 VAC, 320 VDC bus¹

| Servo Motor Model | Servo Drive Model | Peak Stall Torque Tps N-m (lb-in) | Peak Torque at at Max. Speed Tms N-m (lb-in) | Cont. Stall Torque Tcs N-m (lb-in) | Cont. Rated Torque Tcr N-m (lb-in) | Speed at Knee Wk rpm | Rated Speed ထr rpm | ယmax. Speed ယmax rpm | Cont. Stall Current Ics Arms | Current@Peak Torque Ips Arms | Inertia j kg-cm ² (Ib-in-s ² x 10 ⁻³) |
|-------------------------|-------------------------|--|---|---|---|-------------------------------|-----------------------------|-------------------------------|---------------------------------------|---------------------------------------|--|
| AKM11B | Cx035xx | 0.61 (5.39) | 0.584 (5.17) | 0.18 (1.62) | 0.17 (1.47) | 7,700 | 8,000 | 8,000 | 1.16 | 4.7 | 0.017 (0.015) |
| AKM12C | Cx035xx | 1.08 (9.54) | 1.05 (9.29) | 0.31 (2.74) | 0.28 (2.47) | 7,880 | 8,000 | 8,000 | 1.51 | 6.1 | 0.031 (0.0274) |
| AKM13C | Cx035xx | 1.46 (12.9) | 1.06 (9.38) | 0.41 (3.62) | 0.36 (3.22) | 6,080 | 8,000 | 8,000 | 1.48 | 5.9 | 0.045 (0.0389) |
| AKM22E | Cx035xx | 2.42 (21.4) | 1.61 (14.2) | 0.87 (7.71) | 0.7 (6.18) | 6,010 | 8,000 | 8,000 | 2.73 | 9.0 | 0.161 (0.143) |
| AKM23D | Cx035xx | 3.84 (34) | 0.0 (0.0) | 1.16 (10.2) | 1.03 (9.08) | 3,020 | 5,000 | 6,540 | 2.19 | 8.8 | 0.216 (0.191) |
| AKM23F | Cx065xx | 3.52 (31.2) | 3.28 (29.0) | 1.18 (10.4) | 0.94 (8.28) | 7,670 | 8,000 | 8,000 | 4.31 | 15.0 | 0.216 (0.191) |
| AKM24D | Cx035xx | 4.76 (42.1) | 0.0 (0.0) | 1.41 (12.4) | 1.29 (11.4) | 2,620 | 4,000 | 5,420 | 2.21 | 8.8 | 0.27 (0.239) |
| AKM24F | Cx065xx | 4.68 (41.4) | 2.42 (21.4) | 1.42 (12.6) | 1.12 (9.91) | 5,570 | 8,000 | 8,000 | 3.89 | 15.0 | 0.27 (0.239) |
| AKM31E | Cx065xx | 3.24 (28.6) | 0.77 (6.82) | 1.2 (10.7) | 0.95 (8.41) | 5,000 | 6,000 | 8,000 | 2.99 | 9.0 | 0.33 (0.292) |
| AKM32D | Cx035xx | 7.05 (62.4) | 0.0 (0.0) | 2.04 (18.0) | 1.93 (17.1) | 1,670 | 2,500 | 3,750 | 2.23 | 8.9 | 0.59 (0.522) |
| AKM32H | Cx065xx | 5.36 (47.5) | 2.87 (25.4) | 2.1 (18.6) | 1.45 (12.8) | 6,560 | 7,000 | 8,000 | 5.50 | 15.0 | 0.59 (0.522) |
| AKM33E | Cx035xx | 8.95 (79.3) | 0.0 (0.0) | 2.79 (24.7) | 2.62 (23.2) | 1,640 | 2,000 | 3,140 | 2.58 | 9.0 | 0.85 (0.752) |
| AKM33H | Cx065xx | 7.35 (65.0) | 0.0 (0.0) | 2.88 (25.5) | 2.27 (20.1) | 5,040 | 5,500 | 6,630 | 5.62 | 15.0 | 0.85 (0.752) |
| AKM41E | Cx035xx | 5.33 (47.2) | 0.0 (0.0) | 2.02 (17.8) | 1.82 (16.1) | 2,140 | 3,000 | 4,850 | 2.85 | 9.0 | 0.81 (0.717) |
| AKM41H | Cx065xx | 4.78 (42.3) | 3.8 (33.6) | 2.06 (18.2) | 1.62 (14.3) | 5,070 | 6,000 | 6,000 | 5.60 | 15.0 | 0.81 (0.717) |
| AKM42E | Cx035xx | 9.72 (86.0) | 0.0 (0.0) | 3.42 (30.3) | 3.12 (27.6) | 1,260 | 1,800 | 2,740 | 2.74 | 9.0 | 1.45 (1.28) |
| AKM42G | Cx065xx | 9.56 (84.6) | 0.0 (0.0) | 3.53 (31.2) | 2.9 (25.7) | 2,530 | 3,500 | 4,660 | 4.80 | 15.0 | 1.45 (1.28) |
| AKM42J | Cx105xx | 7.75 (68.6) | 6.52 (57.7) | 3.56 (31.5) | 2.38 (21.0) | 5,460 | 6,000 | 6,000 | 8.40 | 20.0 | 1.45 (1.28) |
| AKM43G | Cx065xx | 13.2 (116) | 0.0 (0.0) | 4.8 (42.5) | 4.0 (35.4) | 2,000 | 2,500 | 3,470 | 4.87 | 15.0 | 2.09 (1.85) |
| AKM43K | Cx105xx | 9.66 (85.5) | 5.44 (48.1) | 4.9 (43.4) | 2.62 (23.2) | 5,120 | 6,000 | 6,000 | 9.60 | 20.0 | 2.09 (1.85) |
| AKM44G | Cx065xx | 16.1 (142) | 0.0 (0.0) | 5.88 (52.0) | 4.9 (43.4) | 1,760 | 2,000 | 2,890 | 5.00 | 15.0 | 2.73 (2.42) |
| AKM44J | Cx105xx | 12.9 (114) | 0.0 (0.0) | 6.0 (53.1) | 3.84 (34) | 3,800 | 4,000 | 5,010 | 8.80 | 20.0 | 2.73 (2.42) |
| AKM51G | Cx065xx | 11.7 (104) | 0.0 (0.0) | 4.75 (42.1) | 4.03 (35.6) | 1,910 | 2,500 | 3,480 | 4.84 | 14.5 | 3.42 (3.03) |
| AKM51K | Cx105xx | 9.22 (81.6) | 4.43 (39.2) | 4.9 (43.4) | 2.35 (20.8) | 4,740 | 5,500 | 6,000 | 9.40 | 20.0 | 3.42 (3.03) |
| AKM52G | Cx065xx | 21.5 (191) | 0.0 (0.0) | 8.43 (74.6) | 7.69 (68.1) | 1,110 | 1,500 | 1,920 | 4.72 | 14.2 | 3.22 (5.51) |
| AKM52K | Cx105xx | 16.9 (150) | 0.0 (0.0) | 8.6 (76.1) | 6.8 (60.2) | 2,820 | 3,000 | 3,690 | 9.30 | 20.0 | 3.22 (5.51) |
| AKM53K | Cx105xx | 22.9 (203) | 0.0 (0.0) | 11.6 (103) | 10.1 (88.9) | 2,220 | 2,000 | 2,780 | 9.40 | 20.0 | 9.12 (8.07) |
| AKM54K | Cx105xx | 28.1 (249) | 0.0 (0.0) | 14.4 (127) | 12.7 (112) | 1,880 | 1,800 | 2,290 | 9.70 | 20.0 | 11.9 (10.6) |
| AKM62K | Cx105xx | 22.7 (201) | 0.0 (0.0) | 12.2 (108) | 10.4 (92) | 1,870 | 2,000 | 2,700 | 9.60 | 20.0 | 16.9 (15.0) |
| AKM63K | Cx105xx | 31 (274) | 0.0 (0.0) | 16.8 (149) | 14.9 (131) | 1,510 | 1,500 | 2,020 | 9.90 | 20.0 | 24.2 (21.4) |

¹ See detailed motor specifications in the AKM brochure beginning on page 15 of the AKM Selection Guide.

SERVOSTAR CD Cx03/06/10*



| Model | Size (amp) | Dim. "A" | Dim. "B" |
|-------|------------|-------------|---------------|
| Cx03 | 3 | 67.4 (2.65) | 256.0 (10.08) |
| Cx06 | 6 | 88.4 (3.48) | 256.0 (10.08) |
| Cx10 | 10 | 99.1 (3.90) | 256.0 (10.08) |

DANAHER MOTION is a registered trademark of Danaher Corporation. Danaher Motion makes every attempt to ensure accuracy and reliability of the specifications in this publication. Specifications are subject to change without notice. Danaher Motion provides this information "AS IS" and disclaims all warranties, express or implied, including, but not limited to, implied warranties of merchantability and fitness for a particular purpose. It is the responsibility of the product user to determine the suitability of this product for a specific application. [©]2004 Danaher Motion.

633 • 3400

Tel

: 540





203A West Rock Road Radford, Va 24141

DANAHER MOTION is a trademark.

Danaher Motion makes every attempt to ensure accuracy and reliability of the specifications in this publication. Specifications are subject to change without notice. Danaher Motion provides this information "AS IS" and disclaims all warranties, express or implied, including, but not limited to, implied warranties of merchantability and fitness for a particular purpose. It is the responsibility of the product user to determine the suitability of this product for a specific application.

©2004 Danaher Motion. Supplier XK KP 6-14-04 200404-08.qxd DSAC-02.8-041904-1

| FOR IMMEDIATE ASSISTANC | Ε |
|-------------------------|---|
|-------------------------|---|

| Address: | Danaher Motion 203A West Rock Road | Fax: | 1-540-639-4162 |
|----------|---------------------------------------|-----------|------------------------------------|
| | Radford, VA 24141 USA | Email: | Customer.Support@DanaherMotion.com |
| Phone: | 1-540-633-3400 | Internet: | www.DanaherMotion.com |